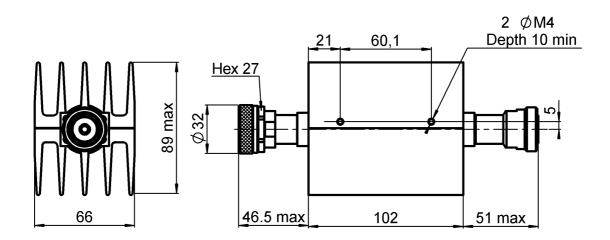
TECHNICAL DATA SHEET

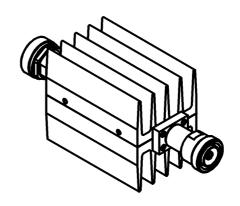
7-16 ATTENUATOR

3 DB 2 GHZ 100W

R420.703.118

Series : **ATTENUATOR**





All dimensions are in mm.



COMPONENTS	MATERIALS	PLATING(μm)
BODY MALE CENTER CONTACT FEMALE CENTER CONTACT OUTER CONTACT INSULATOR GASKET SUBSTRATE RESISTOR OTHERS PARTS	BRASS BRASS BERYLLIUM COPPER BRASS PTFE SILICONE RUBBER ALUMINA THICK FILM ALUMINIUM	BBR 0.5 OVER SILVER 3 BBR 0.5 OVER SILVER 3 BBR 0.5 OVER SILVER 3 BBR 0.5 OVER SILVER 5

Issue: 0542 D

In the effort to improve our products, we reserve the right to make changes judged to be

necessary.

TECHNICAL DATA SHEET

7-16 ATTENUATOR

3 DB 2 GHZ 100W

R420.703.118

Series: ATTENUATOR

ELECTRICAL CHARACTERISTICS

Frequency (GHz)	DC - 1	1 - 2
V.S.W.R (≤)	1.10	1.25
Deviation(±dB)	1.0	1.0

Operating Frequency Range	DC - 2	GHz
Impedance	50	Ω
Nominal Attenuation	3	dB
Peak power at 25°C (1µs, 1% ₀)	5000	W

Average power at 25°C 100 W (Free Air Cooled)

W (Conduction Cooled)

MECHANICAL CHARACTERISTICS

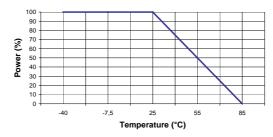
Connectors 7-16 Male Female IEC 169-4

Weight 931.659 g

ENVIRONMENTAL CHARACTERISTICS

Operating temperature range -40 / +85 °C Storage temperature range -40 / +85 °C

Power derating Versus temperature



SPECIFICATION

OTHER CHARACTERISTICS

Issue: 0542 D

In the effort to improve our products, we reserve the right to make changes judged to be necessary.